




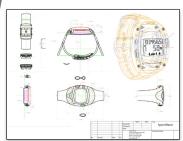
## History-free precision modeling.<sup>™</sup>

- Updated Interface
- Unified Drawing & Modeling Tools for Wireframe, Surfaces & Solids
- Vellum Drafting Assistant<sup>™</sup> for Intelligent Snaps and Alignments in X,Y, & Z
- Unique Hybrid Mac/Windows, Office/ Home Licensing
- Class-A NURBS Surface Modeling
- · True Solid Modeling
- Surface Analysis

- 2D Drawing Snapshots
- Complete Set of Precision Import/ Export Translators Including ACIS SAT, Parasolid, IGES, STEP, DXF, DWG, EPS, AI, and more
- Support for Intel Mac
- Full Photo-realistic Rendering & Camera-based Animation
- Object and Group Properties (CG, Volume, Weight, etc.)







"Just extrude in any direction to get a product shape very quickly. It's as flexible as modeling clay."

**Luc Heiligenstein** designed this sports watch using both Ashlar-Vellum drafting and 3D modeling software.

Read more about Luc's success at www.ashlar.com/success.



















- Direct 3D Modeling
- ACIS Modeling Kernel from Spatial
- 16 Place Floating Point Accuracy
- · Hybrid Mac/Windows, Office/Home License
- 65,000 Hierarchical Layers
- Unlimited Colors
- Unlimited Number of Objects and Drawing Size
- Single File Holds Drawings, Models, Assemblies, etc.
- Direct Multi-sheet PDF Creation
- Universal Binary Support for Intel Mac

#### **User Interface**

- · Updated Intuitive Vellum Interface
- Drafting Assistant<sup>TM</sup> for Automatic Snaps and Alignments
- Smart Cursor Changes Shape Indicating Active Tool and Operations
- Strokes and Short Cuts Provide Instant Access to Commands
- Tear-off and Auto-hide Palettes
- Dockable Tools and Palettes
- Palettes can be Flipped Vertically or Horizontally
- Resizable Dialog Boxes
- Status Line to Specify Object Parameters
- Message Line Provides Tool Instructions and Options
- World and User-defined Coordinate Systems
- All Data Entry Fields can Perform Numeric Calculations
- TrackBall for View Selection and Dynamic or Step Rotation
- Show/Hide Palette
- Selection Mask for Easier Selection of Specific Entity Types, Layers, Colors
- Grid (User Definable)
- Object Editor
- Support for SpaceMouse Device on Mac and Windows
- · Easy Update Installer



# **ARGON**<sup>™</sup> v8

#### **Display and Visualization**

· Scene Display Modes: Flat Shaded Gouraud Gouraud w/Edges

Phong Phong w/Edges Hidden Line Dimmed Hidden Line Removed

Photo-realistic

Scene Display Options: Anti-alias **ZBuffer Curves** 

> Clip at Eye Point Transparency

Reflected Environment

Real-time Object Display Options:

Display Iso Lines Silhouettes Transparency Direction Curvature Comb

Surface Analysis Display (Gaussian, Mean, Min/Max, Zebra, Normals, Curvature, Draft)

Object Display Resolution (Coarse, Medium, Fine, Very Fine, Super Fine)

User Definable Object Colors

- Adjustable Perspective
- Infinite Pan and Zoom
- Section Profiles and Cutaway View in the Edit Window
- Real-time 3D Display:

Curves Surfaces Solids

Meshes Text

Bitmaps

**Dimensions** 

#### **Object and Group Properties**

- Material
- Center of Gravity
- Volume
- Weight
- Density
- Moments of Inertia
- Principal
- Axis

#### **Object Management Tools**

- Design Explorer™: Layer Tree Object List
- Object Properties Dialog
- Show/Hide Palette

#### **General Transform Tools**

- Move
- Copy Along Path
- Rectangular Array Duplicate
- Feature Array
- Rotate
- Polar Array Duplicate
- Scale (Uniform or Differential)
- Mirror
- Align

#### **Text Tools**

- Normal
- Along a Path
- Keep Screen Horizontal
- At an Angle
- Set:

Font

Size

Style Color

- Thicken
- Extrude
- Revolve
- Sweep

#### **Wireframe Creation Tools**

- Point
- Points on Curve
- Points on Surface
- Line
- Mid-point Line
- Connected Line
- Arc
- Circle
- Ellipse Conic
- Rectangle
- Polygon Arbitrary Polygon
- Star Polygon
- Sketch Spline
- Through-point Spline
- Vector Spline
- Bezier Spline
- Helix
- Spiral

#### **Wireframe Editing Tools**

- Fillet
- Chamfer
- Trim
- Relimit/Extend
- Break
- Offset
- Join
- Extrude Revolve

- Project to Plane
- Extract Edge of Surface or Solid
- Increase Order
- Fair Spline
- Add/Remove Spline Points
- Modify Spline Slope
- Curve by Intersection of Plane and a Curve, Surface, or Solid
- Project Curve onto Surface/Solid
- Intersect Two Curves
- Create Points by Intersecting Surfaces or Solids

#### **Surface Creation Tools**

Surface Primitives:

Sphere

Block

Cylinder

**Pyramid** Infinite Plane

- Lathe
- **Extruded Surface**
- Sweep: In Place Perpendicular
- Ridged Sweep Along One Rail:

Full Rail

To Entity

Between Rail Points

- Sweep Along Two Rails: With Maintain Height
- Skin, Skin w/ Guide Curves
- Tangent Loft
- Cover Surface, Tangent Cover
- Net Surface
- Revolved Surface
- **Tube Surface**
- Offset Surface Drafted/Extended Surface
- Fillet Surface

#### **Surface Editing Tools**

- Freeform Deformation (Push/Pull Surface Points)
- Deform to a Point, Factor, or Curves
- Add/Subtract/Intersect Planar Surfaces
- Join Surfaces
- Trim/Untrim Surfaces
- Match G1 and G2 Tangency
- Insert Control Points
- Elevate Degree
- **Rebuild Surfaces**
- Add, Remove, & Replace
- **Curves of Associative Surfaces**
- Imprint Profile Sketches for Surface Subdivisions

Continued...



Perfume bottle by Marc Caloren of Marc 3 Designs.

"Argon is our software of choice — there is very little training required before our new team members are productive on the program. It is amazing how quickly people grow and learn with Ashlar-Vellum."

Jason Pippenger, manufacturing engineer and manager for TSS Technologies.



### ARGON<sup>™</sup> v8

#### **Solid Creation Tools**

· Solid Primitives:

Sphere Slab

**Block** 

Cylinder

Cone

**Torus** 

Prism

**Pyramid** 

Ellipsoid

Lathe Profile:

With Draft

Non-planar Profile

Extrude Profile:

Distance

Vector

To Entity

Mid Plane

Thin Wall

With Draft

Non-planar Profile

Skin, Skin w/ Guide Curves

Tangent Loft

Sweep Profile Along One Rail:

In Place

Perpendicular

Ridged

Full Rail

To Entity

Between Rail Points

With Draft

Sweep Profile Along Two Rails:

With Maintain Height

Pipe Solid

Thicken Surface into Solid

Stitch Surfaces into Solid

#### **Solid Editing Tools**

Boolean Add/Subtract/Intersect Solids

Constant Blends:

Radial

Elliptical

Vertex

· Variable Blends:

Linear By Position

To Curve To Fixed Width

To a Hold Line

Constant Chamfers:

By Length

Two Lengths

Length and Angle

Vertex

Variable Chamfers:

**Bv Lenaths** 

Four Lengths

Lengths and Angles

**By Position** 

To Fixed Width

Holes:

With Bore

With Sink

To Depth Through

First Blind

To Face

With Draft

Bosses:

With Specified Fillet

With Draft

Profile Cutout:

With Draft

· Profile Protrude:

By Vector

To Face

With Draft

Split:

With Surfaces or Solids

Trim:

With Curves, Surfaces or Solids

Shell:

With Independent Face Offsets

With Core/Cavity Options · Parting Line:

With Draft

Local Operations:

Taper/Draft Face

Move Face/Edge

Offset Face

Remove Face

Replace Face

Match Face

Deform Face (By Factor,

To Point, To Curves)

**Bend Solids** 

Twist Solids

Stretch Solids



#### **Independent 2D/3D Drawing** Creation

Predefined and Customizable Layouts

Create 2D/3D Drawings w/o Building Models

Stored in Same File as Model

#### 2D/3D Drawing Creation from **Models**

2D or 3D Snapshots from 3D Wireframe, Surfaces, and Solids

Sectioning Capability (Manual)

Automatic Hidden Line

**Predefined Layouts** 

#### 2D/3D Drafting & Detailing

Available for Independent and Modeldriven Drawings

**Smart Dimension Tool Automatically** Creates the Appropriate Dimensions

Dimensions:

Linear

Angular

Diametric

Radial

Spline Length

Standard and User-definable

Tolerances and Settings:

**ANSI** 

DIN

ISO

Static

JIS

Dual Architecture


Stacked Fraction

Balloon and Callout Dimensions Predefined and User Created Hatch and Fill Patterns

Predefined and User Created Line Weights, Colors, and Styles

All Dimensions can be Dynamic or

Continued...



"Ashlar-Vellum software is the heart of our virtual prototyping design and development process, supplying all our solid modeling, 2D drawing and image rendering needs in the one package."

In only five months from concepts through distribution, Nick Dearden brought this ice cream dispenser to shops throughout the U.K.

Read more at www.ashlar.com/success.



#### **Photo-realistic Rendering**

- Drag and Drop Materials
- Drag and Drop Decals (with Alpha Channel)
- 3D Wireframe Interleave
- Realistic Texture Maps and Procedural

Wood

Marble

Granite

Leather

Plastic

Glass

Metal

**Brushed Metal** 

**Automotive Paint** 

and more

Advanced Material Editor:

Color

Reflectance

Specular Diffuse

**Ambient** Roughness

Bump

Transparency

Refraction

**Texture Orientation** 

and more

- Interactive Materials Display
- **Environment Maps**
- Customizable Scene Presets
- **Editable Light Sources:**

Spot Bulb

Distant

- Photo-realistic Sunlight (Location/ Date/Time)
- Photo-realistic Tube and Area Lights
- Adjustable Hard and Soft Shadows
- Visible Volumetric Light Effects
- Sketch Effects (SP1)
- Fog Effects
- Backgrounds
- Raytracing with Anti-aliasing
- **Production Quality Resolution &** Output (BMP, TGA, TIF, LWI, EPS)
- Multiprocessor Photo-realistic Rendering (Mac SP1)
- **User-defined Presets**

#### **Camera-based Animation**

- Fly-by
- Walk-through
- Sunlight Timeline
- QuickTime Object VR QuickTime Panoramic VR
- Direct Event Journal Recording and
- QuickTime Event Recording and Playback

#### Import/Export

- ACIS SAT
- PDF (Export Only)
- DWG/DXF
- **IGES**
- STEP
- Pro/E (via SAT)
- Parasolid X\_T (Windows Only)
- SolidWorks (via SAT)
- Catia v4
- 3D Studio (Import Only)
- Rhino 3DM (Import Only)
- Facet
- STL
- Adobe Illustrator
- EPS (Export Only)
- CGM
- VRML
- ShockWave 3D (Export Only)
- Bitmap:

BMP (with Alpha Channel)

PNG (with Alpha Channel) PPM

**XPM** 

XBM GIF

- PICT (Mac Only)
- Spline (Import Only)
- RAW Triangle (Export Only)
- **ASCII Text**
- Grid Surface (Import Only)
- Other Ashlar-Vellum Products

#### **Localized User Interface**

- **English US**
- English UK
- French
- German
- Italian
- Portuguese
- Russian (Windows only)
- Swedish

## ARGON<sup>™</sup> v8

#### **PDF Integration**

- Directly Generates Non-tessellated Arcs and Splines (SP1)
- Multi-sheet (SP1)
- Imbedded Exports Optional

#### **Available Accessories**

- Graphite v8
- Cobalt Share<sup>™</sup> for Viewing, Printing and Exporting at Client or Manufacturing Site (Free)
- Vellum:environments
- Vellum:tracks
- Vellum:materials<sup>™</sup>
- Vellum:decals
- Tutorials (Free)

#### **Recommended System**

- · Windows / Macintosh
- Windows XP/Vista
- Mac OS X 10.4 (PPC) 10.5 (PPC or Intel)
- Pentium 4, Xeon, Athlon / G4 or G5
- 32 MB Accelerated Video Card w/ Open GL (Standard on all businessclass systems since 2005. Additional RAM will not improve performance.)
- Medium- to High-performance Workstation Graphics Subsystem Recommended for Real-time **Environment Mapping on Complex** Files
- 512 MB RAM
- 250 MB Free Hard DriveSpace / 1 GB Allocated Virtual Memory
- DVD Drive or High Speed Internet Connection



"There is nothing to match the flexibility and sheer value of Ashlar-Vellum translation tools for 3D geometry—and then there's the modeling."

Designer **Kevin Quigley** produced this line of Optima Mugs for Village Mill.

Read more at www.ashlar.com/success.



